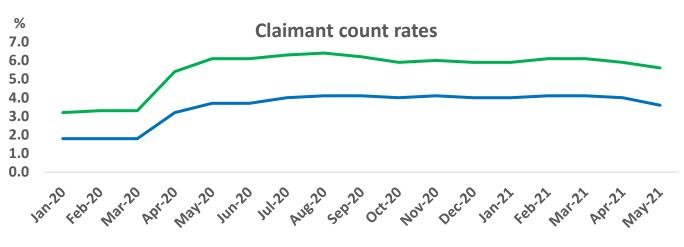




From mountain to sea

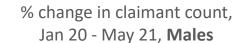
Aberdeenshire's Economy 2021

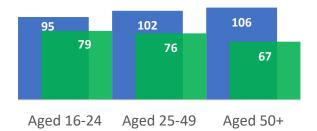
Unemployment – January 2020 to May 2021



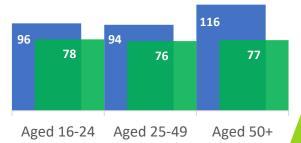
Aberdeenshire

Scotland ——





% change in claimant count, Jan 20 - May 21, **Females**



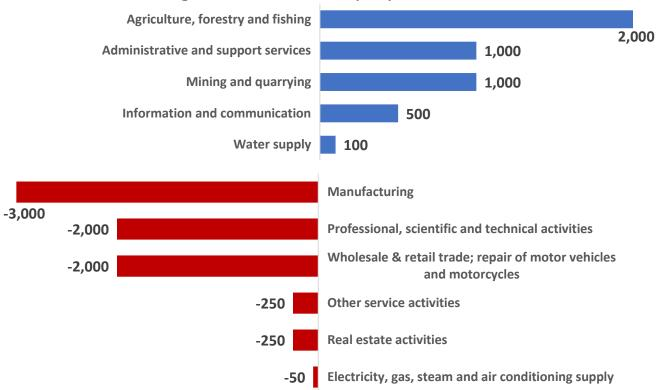
Percentage change in unemployment



Source: ONS / Nomis

Employment by industrial sector



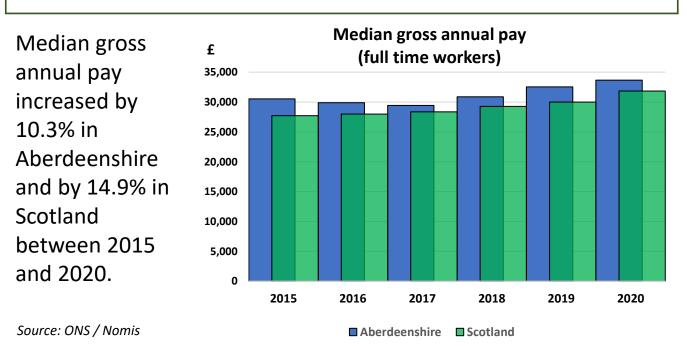


Source: ONS / Business Register and Employment Survey

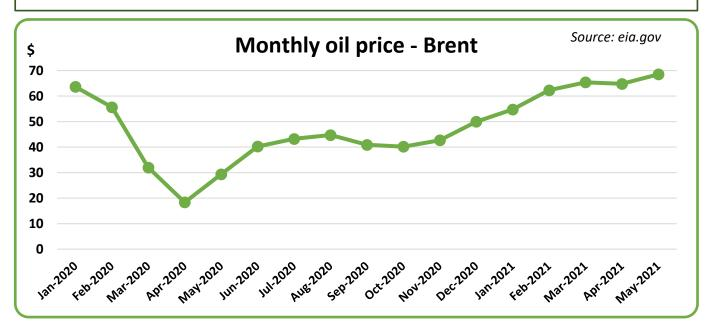
There was no change in the following sectors:

Construction, Transportation & storage, Accommodation & food service activities, Financial & insurance activities, Public administration & defence; compulsory social security, Education, Human health & social work activities, Arts, entertainment & recreation.

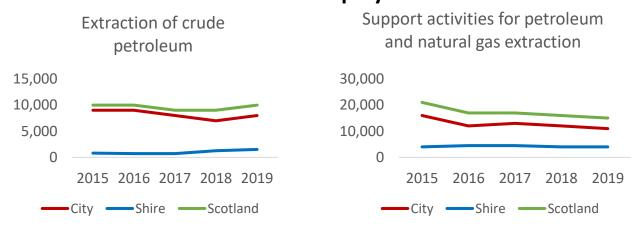
Gross annual pay



Oil and Gas

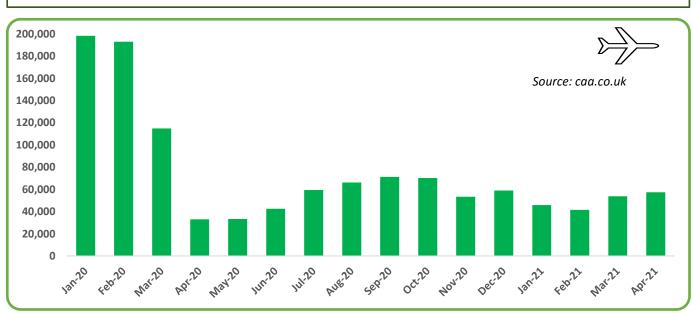


Number of employees



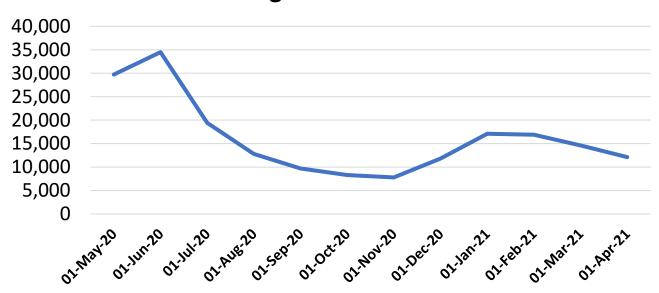
Source: ONS / Business Register and Employment Survey

Aberdeen Airport Passenger Numbers



Coronavirus Job Retention Scheme

Jobs furloughed in Aberdeenshire



42,300 jobs have been furloughed in Aberdeenshire since the beginning of the scheme

At 31 March 2021 14,400 jobs were furloughed in Aberdeenshire

Female jobs on furlough = 7,800

Male jobs on furlough = 6,600

Total take-up rate of eligible jobs
12%

At 31 March two sectors accounted for almost 40% of furloughed jobs.

These were the **accommodation & food services** sector and the **wholesale & retail; repair of motor vehicles** sector.

Source: HMRC / Coronavirus Job Retention Scheme (CJRS) Statistics

Published July 2021 by the **Planning Information and Delivery Team**Contact: statistics@aberdeenshire.gov.uk